

Adapted from material by Ray Mooney

Part of Speech Tagging

Natural Language Processing: Jordan Boyd-Graber University of Maryland

Roadmap

- Identify common classes of part of speech tags
- Understand why pos tags can help
- How to add features to improve classification
- Joint labeling: Hidden Markov Models (high level)
- Hidden Markov Model (rigorous definition)
- Estimating HMM

POS Tagging: Task Definition

- Annotate each word in a sentence with a part-of-speech marker.
- Lowest level of syntactic analysis. John the and decided take it the table saw saw to NNP VBD DT NN CC VBD TO VB PRP DT NN
- Useful for subsequent syntactic parsing and word sense disambiguation.

What are POS Tags?

- Original Brown corpus used a large set of 87 POS tags.
- Most common in NLP today is the Penn Treebank set of 45 tags. Tagset used in these slides for "real" examples. Reduced from the Brown set for use in the context of a parsed corpus (i.e. treebank).
- The C5 tagset used for the British National Corpus (BNC) has 61 tags.

Tag Examples

- Noun (person, place or thing)
 - Singular (NN): dog, fork
 - Plural (NNS): dogs, forks
 - Proper (NNP, NNPS): John, Springfields
- Personal pronoun (PRP): I, you, he, she, it
- Wh-pronoun (WP): who, what
- Verb (actions and processes)
 - Base, infinitive (VB): eat
 - Past tense (VBD): ate
 - Gerund (VBG): eating
 - Past participle (VBN): eaten

 - Non 3rd person singular present tense (VBP): eat
 - 3rd person singular present tense: (VBZ): eats
 - Modal (MD): should, can
 - To (TO): to (to eat)

Tag Examples (cont.)

- Adjective (modify nouns)
 - Basic (JJ): red, tall
 - Comparative (JJR): redder, taller
 - Superlative (JJS): reddest, tallest
- Adverb (modify verbs)
 - Basic (RB): quickly
 - Comparative (RBR): quicker
 - Superlative (RBS): quickest
- Preposition (IN): on, in, by, to, with
- Determiner:
 - Basic (DT) a, an, the
 - WH-determiner (WDT): which, that
- Coordinating Conjunction (CC): and, but, or,
- Particle (RP): off (took off), up (put up)

Open vs. Closed Class

- Closed class categories are composed of a small, fixed set of grammatical function words for a given language.
 - Pronouns, Prepositions, Modals, Determiners, Particles, Conjunctions
- Open class categories have large number of words and new ones are easily invented.
 - Nouns (Googler, textlish), Verbs (Google), Adjectives (geeky), Abverb (chompingly)

Ambiguity

"Like" can be a verb or a preposition

- I like/VBP candy.
- Time flies like/IN an arrow.

"Around" can be a preposition, particle, or adverb

- I bought it at the shop around/IN the corner.
- I never got around/RP to getting a car.
- A new Prius costs around/RB \$25K.

How hard is it?

- Usually assume a separate initial tokenization process that separates and/or disambiguates punctuation, including detecting sentence boundaries.
- Degree of ambiguity in English (based on Brown corpus)
 - 11.5% of word types are ambiguous.
 - 40% of word tokens are ambiguous.
- Average POS tagging disagreement amongst expert human judges for the Penn treebank was 3.5%
- Based on correcting the output of an initial automated tagger, which was deemed to be more accurate than tagging from scratch.
- Baseline: Picking the most frequent tag for each specific word type gives about 90% accuracy 93.7% if use model for unknown words for Penn Treebank tagset.

What about classification / feature engineering?

- Let's view the context as input
- pos tag is the label
- How can we select better features?

Baseline

- Just predict the most frequent class
- 0.38 accuracy

Prefix and Suffixes

- Take what characters start a word (un, re, in)
- Take what characters end a word (ly, ing)
- Use as features

Prefix and Suffixes

- Take what characters start a word (un, re, in)
- Take what characters end a word (ly, ing)
- Use as features (Accuracy: 0.55)

Prefix and Suffixes

- Take what characters start a word (un, re, in)
- Take what characters end a word (ly, ing)
- Use as features (Accuracy: 0.55)
- What can you do to improve the set of features?

Error Analysis

- Look at predictions of the models
- Look for patterns in frequent errors

Errors from prefix / suffix model

said (372), back (189), get (153), then (147), know (144), Mr. (87), Mike (78)

Error Analysis

- Look at predictions of the models
- Look for patterns in frequent errors

Errors from prefix / suffix model

said (372), back (189), get (153), then (147), know (144), Mr. (87), Mike (78)

Confusion Matrix: Only Capitalization

JJ	NN	NP	RB	VB
0	4119	235	0	0
0	14673	713	0	0
0	11	3330	0	0
0	3760	531	0	0
0	12291	338	0	0
	0 0	0 4119 0 14673	0 4119 235 0 14673 713 0 11 3330 0 3760 531	0 4119 235 0 0 14673 713 0 0 11 3330 0 0 3760 531 0

Accuracy: 0.45

Incorporating Knowledge

- Use WordNet, an electronic dictionary in nltk
- (We'll talk more about it later)
- Now getting 0.82 accuracy

	JJ	NN	NP	RB	VB
JJ	3064	134	4	310	842
NN	554	13749	463	5	615
NP	90	204	3047	0	0
RB	744	420	314	2361	452
VB	83	1921	164	0	10461

Error Analysis

back	then	now	there	here	still	long	thought	want	even
223	145	140	116	115	100	99	88	79	67

A more fundamental problem ...

- Each classification is independent . . .
- This isn't right!
- If you have a noun, it's more likely to be preceded by an adjective
- Determiners are followed by either a noun or an adjective
- Determiners don't follow each other

Approaches

- Rule-Based: Human crafted rules based on lexical and other linguistic knowledge.
- Learning-Based: Trained on human annotated corpora like the Penn Treebank.
 - Statistical models: Hidden Markov Model (HMM), Maximum Entropy Markov Model (MEMM), Conditional Random Field (CRF)
 - Rule learning: Transformation Based Learning (TBL)
 - Deep learning: RNN / LSTM
- Generally, learning-based approaches have been found to be more effective overall, taking into account the total amount of human expertise and effort involved.

Approaches

- Rule-Based: Human crafted rules based on lexical and other linguistic knowledge.
- Learning-Based: Trained on human annotated corpora like the Penn Treebank.
 - Statistical models: Hidden Markov Model (HMM), Maximum Entropy Markov Model (MEMM), Conditional Random Field (CRF)
 - Rule learning: Transformation Based Learning (TBL)
 - Deep learning: RNN / LSTM
- Generally, learning-based approaches have been found to be more effective overall, taking into account the total amount of human expertise and effort involved.

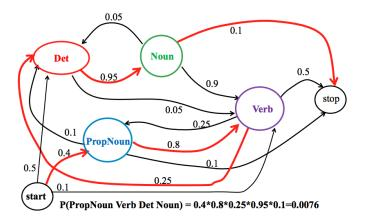
HMM Definition

- A finite state machine with probabilistic state transitions.
- Makes Markov assumption that next state only depends on the current state and independent of previous history.

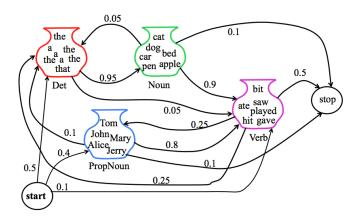
Generative Model

- Probabilistic generative model for sequences.
- Assume an underlying set of hidden (unobserved) states in which the model can be (e.g. parts of speech).
- Assume probabilistic transitions between states over time (e.g. transition from POS to another POS as sequence is generated).
- Assume a probabilistic generation of tokens from states (e.g. words generated for each POS).

Cartoon



Cartoon



HMM Definition

Assume K parts of speech, a lexicon size of V, a series of observations $\{x_1, \dots, x_N\}$, and a series of unobserved states $\{z_1, \dots, z_N\}$.

- π A distribution over start states (vector of length K): $\pi_i = p(z_1 = i)$
- Transition matrix (matrix of size K by K): $\theta_{i,j} = p(z_n = j | z_{n-1} = i)$
- An emission matrix (matrix of size K by V): $\beta_{i,w} = p(x_n = w | z_n = j)$

HMM Definition

Assume K parts of speech, a lexicon size of V, a series of observations $\{x_1, \ldots, x_N\}$, and a series of unobserved states $\{z_1, \ldots, z_N\}$.

- π A distribution over start states (vector of length K): $\pi_i = p(z_1 = i)$
- Transition matrix (matrix of size K by K): $\theta_{i,j} = p(z_n = j | z_{n-1} = i)$
- An emission matrix (matrix of size K by V): $\beta_{i,w} = p(x_n = w | z_n = j)$

Two problems: How do we move from data to a model? (Estimation) How do we move from a model and unlabled data to labeled data? (Inference)

Reminder: How do we estimate a probability?

 For a multinomial distribution (i.e. a discrete distribution, like over words):

$$\theta_i = \frac{n_i + \alpha_i}{\sum_k n_k + \alpha_k} \tag{1}$$

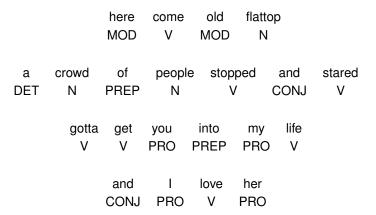
• α_i is called a smoothing factor, a pseudocount, etc.

Reminder: How do we estimate a probability?

 For a multinomial distribution (i.e. a discrete distribution, like over words):

$$\theta_i = \frac{n_i + \alpha_i}{\sum_k n_k + \alpha_k} \tag{1}$$

- α_i is called a smoothing factor, a pseudocount, etc.
- When $\alpha_i = 1$ for all i, it's called "Laplace smoothing" and corresponds to a uniform prior over all multinomial distributions.



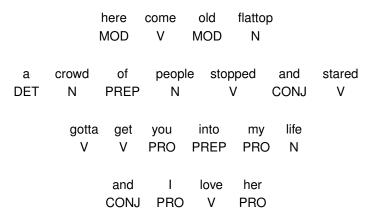


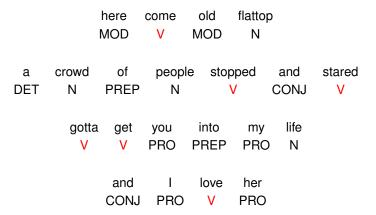
```
Х
               here
                      come
                              old
                                    flattop
               MOD
                        ٧
                             MOD
                                       Ν
           z
      crowd
                of
                      people stopped
                                                stared
                                         and
 а
                                        CONJ
DET
        Ν
              PREP
                        Ν
                                 V
                            into
                                          life
        gotta
               get
                     you
                                    my
          ٧
                ٧
                     PRO
                           PREP
                                   PRO
                                           ٧
               and
                             love
                                    her
              CONJ
                      PRO
                                   PRO
```

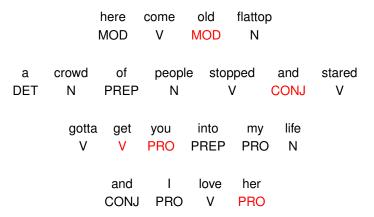
Initial Probability π

POS	Frequency	Probability
MOD	1.1	0.234
DET	1.1	0.234
CONJ	1.1	0.234
N	0.1	0.021
PREP	0.1	0.021
PRO	0.1	0.021
V	1.1	0.234

Remember, we're taking MAP estimates, so we add 0.1 (arbitrarily chosen) to each of the counts before normalizing to create a probability distribution. This is easy; one sentence starts with an adjective, one with a determiner, one with a verb, and one with a conjunction.





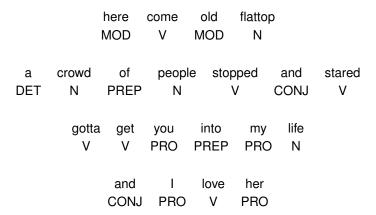


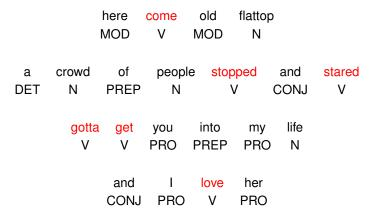
Transition Probability θ

- We can ignore the words; just look at the parts of speech. Let's compute one row, the row for verbs.
- We see the following transitions: V → MOD, V → CONJ, V → V, $V \rightarrow PRO$, and $V \rightarrow PRO$

POS	Frequency	Probability
MOD	1.1	0.193
DET	0.1	0.018
CONJ	1.1	0.193
N	0.1	0.018
PREP	0.1	0.018
PRO	2.1	0.368
V	1.1	0.193

And do the same for each part of speech ...





Emission Probability β

Let's look at verbs . . .

Word	а	and	come	crowd	flattop
Frequency	0.1	0.1	1.1	0.1	0.1
Probability	0.0125	0.0125	0.1375	0.0125	0.0125
Word	get	gotta	her	here	i
Frequency	1.1	1.1	0.1	0.1	0.1
Probability	0.1375	0.1375	0.0125	0.0125	0.0125
Word	into	it	life	love	my
	11110				,
Frequency	0.1	0.1	0.1	1.1	0.1
Frequency	0.1	0.1	0.1	1.1	0.1
Frequency Probability	0.1 0.0125	0.1 0.0125	0.1 0.0125	1.1 0.1375	0.1

Next time . . .

- Viterbi algorithm: dynamic algorithm discovering the most likely pos sequence given a sentence
- em algorithm: what if we don't have labeled data?